

PSI Volleyball

- ADMINISTRATIVE STUFF
- NEW RULES
- SETTER ROTATION AND COACH SPEAK
- SCOREKEEPING PRE/POST SET
- CASE PLAYS

Update your blocks!!

- Anniversary
- Spouse's birthday
- Children's birthdays
- ■Your Birthday

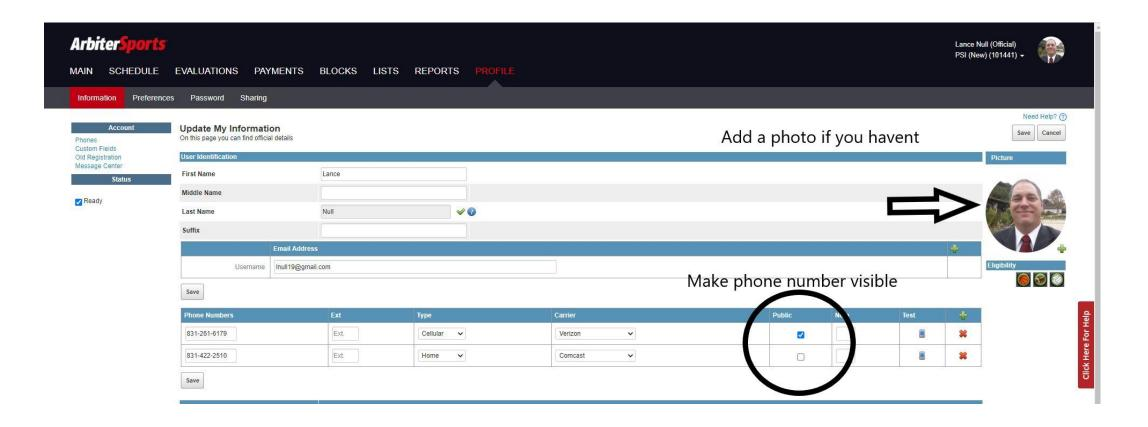
Update your blocks!!

- ☐ Family vacations
- Planned snowboarding trip
- Date night
- Other association's assignments

Update your blocks!!

August	September 2023							
Sun	Mon	Tue	Wed	Thu	Fri	Sat		
27	28	29	30	31	1	2		
3	4	5	6	7	8	9		
10	11	12	13	14	15	16		
17	18	19	20	21	22	23		
24	25	26	27	28	29	30		
1	2	3	4	5	6	7		

Have you updated your Profile?



Good Profile Pictures







Not So Good Profile Pictures








To Do List

Call your partner.



Pay Raise

	R1 – Old	R1 – New	Change	R2 – Old	R2 – New	Change
Varsity	78.50	81	+2.50	67.36	72	+4.64
JV/Fr	58.14	62	+3.86	58.14	60	+1.86
Middle School	50	60	+10			

From Upon High

Teams will NOT switch sides unless there is a distinct advantage of one side over the other.

Jamboree Update

The Volleyball Jamborees are on Sat, Aug 19

Varsity – 9 AM Soledad HS – Kevin Long & Larry Eady

JV - 9 AM Alvarez HS

JV - 9 AM Monte Vista Christian School

Frosh - 9:30 AM Watsonville HS


Start of the Season

Date	F/JV/Var	JV/Var	Var	Date	F/JV/Var	JV/Var	Var
Th 8/24	1	2	-	M 9/4			1
F 8/25	1	1	-	T 9/5	2	4	
S 8/26		Var To	ourn (2)	W 9/6	1	1	
M 8/28	1	2		Th 9/7	2	5	1
T 8/29	1	3	1	F 9/8		1	
W 8/30	1		1	S 9/9		2	1
Th 8/31	2	3					
F 9/1		1		M 9/11		2	1
S 9/2		JV To	urn (4)	T 9/12	3	4	

Mid Season

Date	F/JV/Var	JV/Var	Var			
M 10/2	2	5	1			
T 10/3	3	3	2			
W 10/4	4	3				
Th 10/5	1	6				

Now on with the show





2023-24 NFHS VOLLEYBALL RULES POWERPOINT

National Federation of State High School Associations



Rules Changes

Editorial Changes

Points of Emphasis

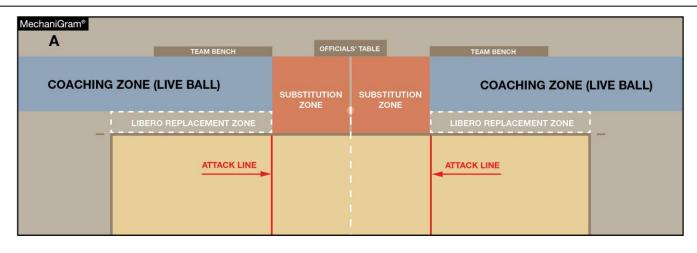
Copyright© 2022 National Federation of State High School Associations. All Rights Reserved.

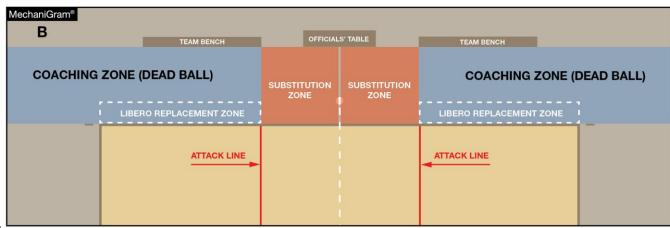
This copyrighted power point is presented by the NFHS. This material shall only be reproduced or distributed by member state associations for teaching and training purposes. Distribution to the public is prohibited without the express written consent from the NFHS. Please contact Davis Whitfield, COO at <a href="https://dww.dwithield.gov/dwhitfield.

2023-24 NFHS Volleyball

RULES CHANGES

THE COURT AND MARKINGS 2-1-9 (NEW) & 12-2-5

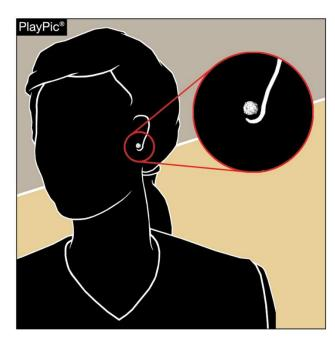




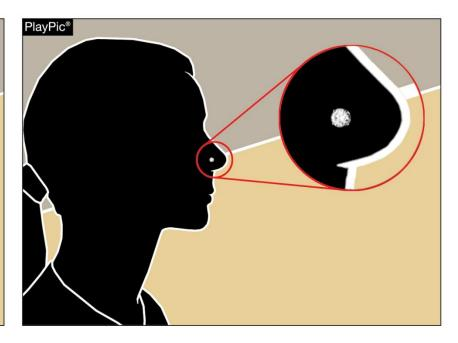
A new Coaching Zone has been established to clearly identify the area in which coaches are allowed to stand.

This area is defined by the libero replacement zone extending beyond the end line and sideline extended. Head coaches must maintain a distance of at least 6 feet from the sideline during live-ball situations (MechaniGram A) and may approach the sideline during dead-ball situations (MechaniGram B).

Equipment and accessories 4-1-7







- Small, secured stud or post jewelry may be worn above the chin.
- No jewelry is permitted below the chin.

Equipment and accessories 4-1-7




String bracelets, commemorative bracelets and body jewelry are considered jewelry and are not permitted.

Taping over jewelry is not permitted.

Exceptions remain for religious and medical alert medals


Legal uniform 4-2-4b



- Numbers with a leading zero (01, 02, 03, etc.) will be non-compliant beginning in 2028.
- Legal uniforms must be numbered 0-99.

conduct 5-5-3b(11), 12-2-6

Dead Ball



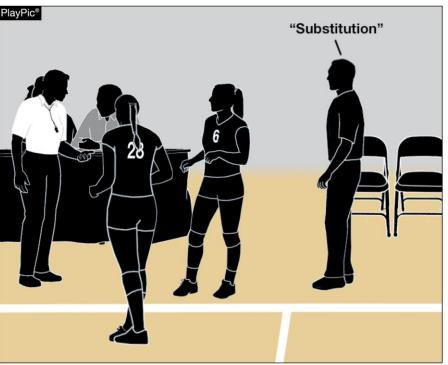
Live Ball



- One assistant coach may stand within the coaching zone to provide instruction during deadball situations only.
- The assistant coach who stands may change throughout the match only one can stand at a time

Procedure for substitution 10-2-1





The head coach may signal or verbally request a substitution.

4-2-4c legal uniform



Beginning with the 2023 season, the body of the uniform number must clearly contrast with the uniform top regardless of the border/trim.

2023-24 NFHS Volleyball

EDITORIAL CHANGE

5-3-1 note (new) officials uniform accommodations





Officials uniform accommodations may be made for religious and medical reasons while adhering to the established colors in items (a) and (b).

Editorial Changes

2-1-1, 2-1-3, 2-1-4, 2-1-5,

2-1-6, 3-1-1, 3-1-2, 3-5

5-5-3b(10), 9-1-1,

10-2-7a(1)

10-2-1


Added "or" before the metric measurement to clarify that either measurement is legal.

Added appropriate reference to the new "coaching zone."

Eliminated clerical error that a captain could request a substitution.

2023-24 NFHS Volleyball


POINTS OF EMPHASIS




The pre-match conference provides an opportunity for the officials to identify the head coach of each team for the current match.

During the pre-match conference, officials should remind head coaches that **only one** assistant coach at a time may stand during a dead ball.





Once the first referee extends an arm for the authorization of serve, the assistant coach must return to the bench and may not stand again until the next dead ball.




The head coach may stand and coach beyond the libero replacement zone. However, the coach must remain six feet off the court during play and may not cross the sideline extended during dead-ball situations.

Assistant coaches may not address officials, except to:

- Review the accuracy of the score,
- Verify the number of time-outs used by their team,
- Verify the number of substitutions used by their team, or
- Verify the proper server for the opponent.

Abuse of these privileges will result in:

- Yellow Conduct Card (warning) for first minor offense;
- Red Conduct Card (penalty) for first serious or second minor offense and loss of rally/point is awarded to opponent.



Setter Rotation

LEARNING COACH SPEAK AND RECOGNIZING OVERLAPS

Setter Rotation

Setter rotations are numbered one to six, based upon where the setter starts the play.

Position one is the right back position, and the other positions are numbered clockwise as the setter rotates around the court.

Setter positions are numbered the <u>opposite</u> direction from serving order.

Setter Rotation

This video is how to run the 5-1 offense.

It has a lot of useful information, including overlap possibilities.

You can refer to the remaining slides in this section at a later time to review the information

How To Run A 5-1 Volleyball Rotation (ANIMATED GUIDE)

We're going to skip the intro, but you might want to watch it sometime.

https://www.youtube.com/watch?v=LkpmYtogPdw&list=PLEQxO4XR2KsM1Iga5jmWglIE8gPLOihV3&index=3&t=232s

How To Run A 6-2 Volleyball Rotation (ANIMATED GUIDE)

If you'd like to watch a video about the 6-2 offense, follow this link:

https://www.youtube.com/watch?v=b48Y9BhVsSs

5-1 Offense

Players

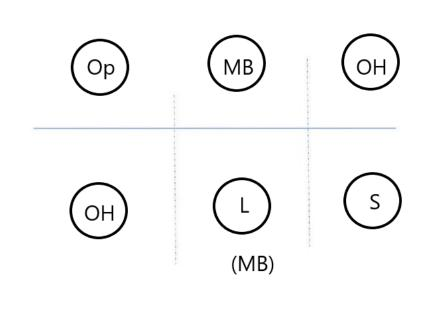
S - Setter

OH - Outside Hitter

MB - Middle Blocker

Op – Opposite

L - Libero



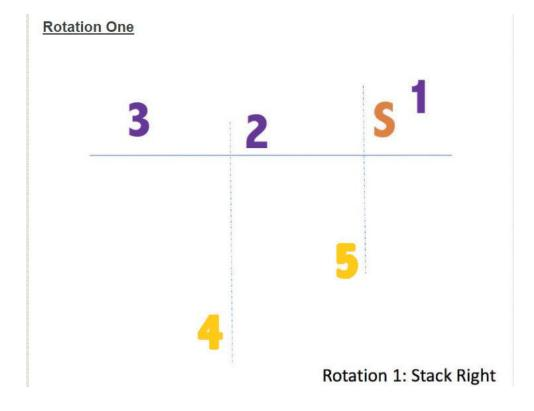
Rotation One

The setter pushes up to the front right of the net, without crossing in front of player one.

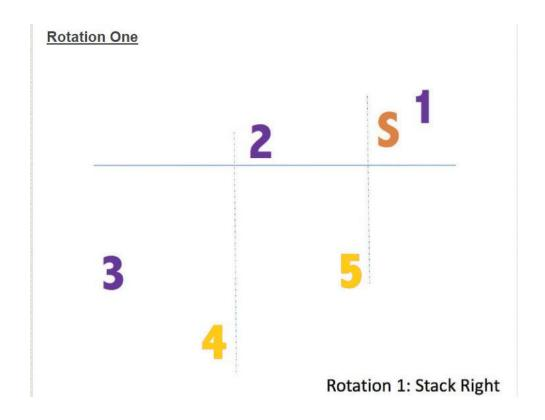
(No overlapping front to back or side to side within a row, remember?)

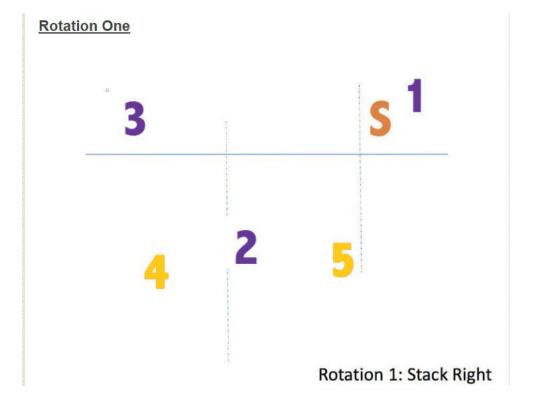
Player two or three, drops back into servereceive to assist four and five since the setter moved up.

The setter can't cross in front of player one, nor cross closer to the middle than player five.



Rotation One





Rotation Two

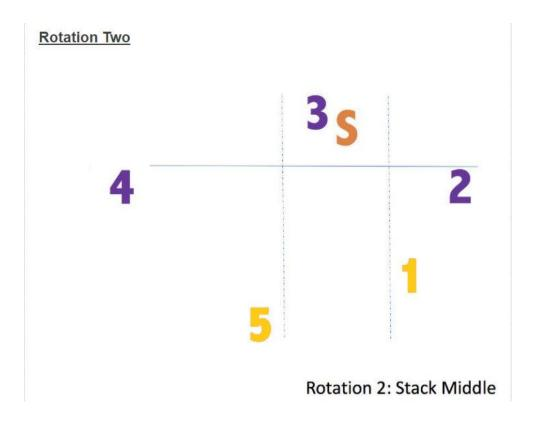
The second rotation also allows the setter to start quite close to their preferred setting placement.

The setter, having moved clockwise, is now in the back-middle position to start. From there, prior to serve-receive, the setter will push up player three.

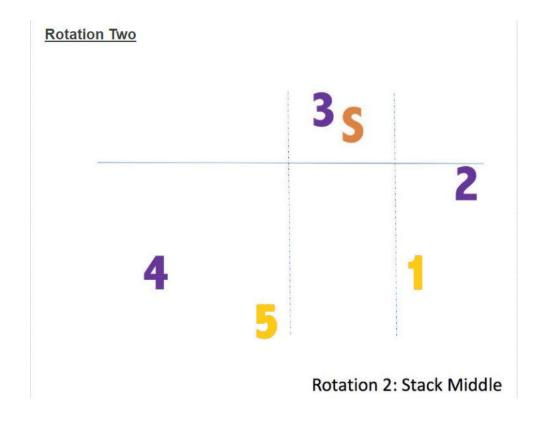
Player four or two will drop back to assist with serve-receive.

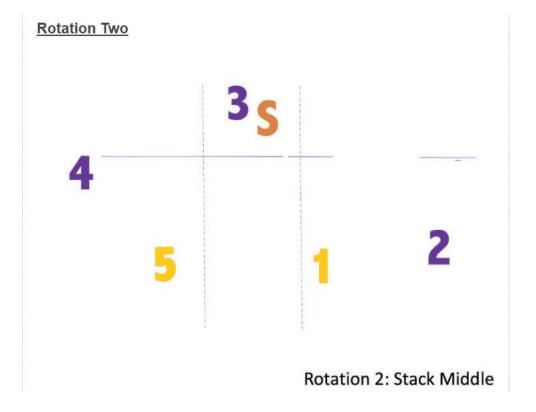
Again, there are some overlap concerns in this rotation to be very aware of, especially in the back row.

Since the setter is technically a back row player, they must be careful not to be crossed over by either player five or one in the back row.



Rotation Two





Rotation Three

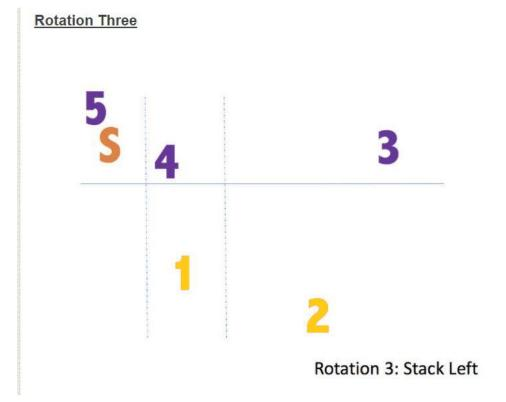
The setter pushes up player five to the net and pulls player four towards the left. This allows them quick access to their outside position.

This position is challenging for the setter, as they are quite far from their ideal setting placement.

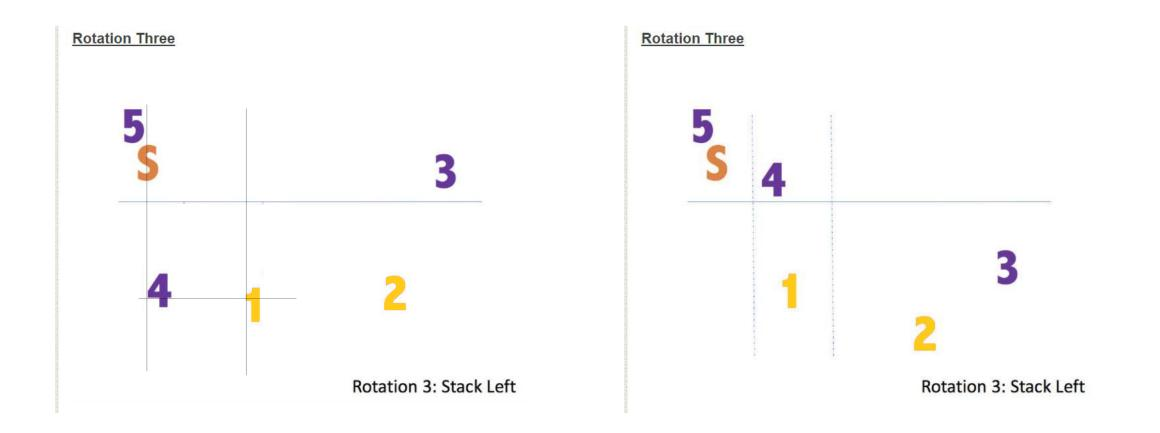
As soon as the ball is contacted for service, the setter must sprint for their right-of-center positioning.

Player three or four will drop back to assist with serve receive.

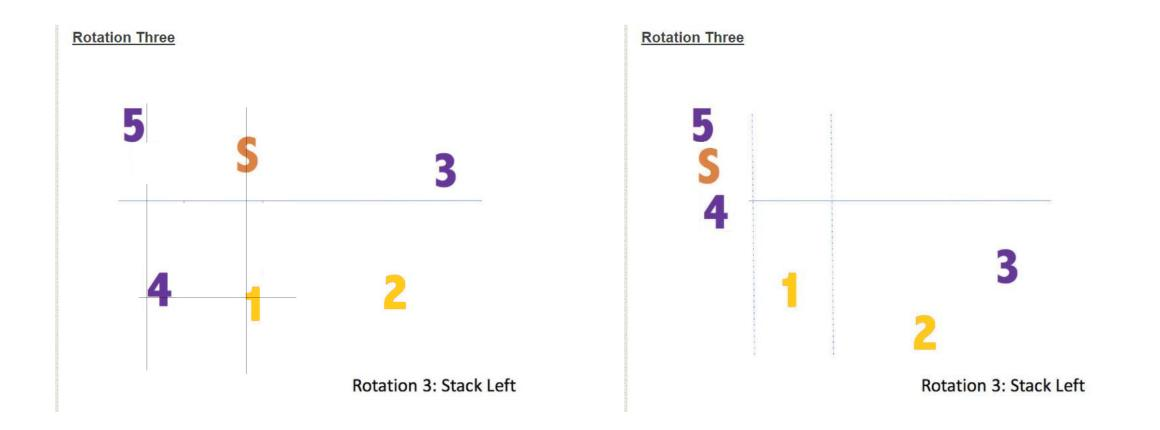
The only real concern for overlapping is the setter leaving too soon for their spot and overlapping player one who is playing toward the left for serve receive.



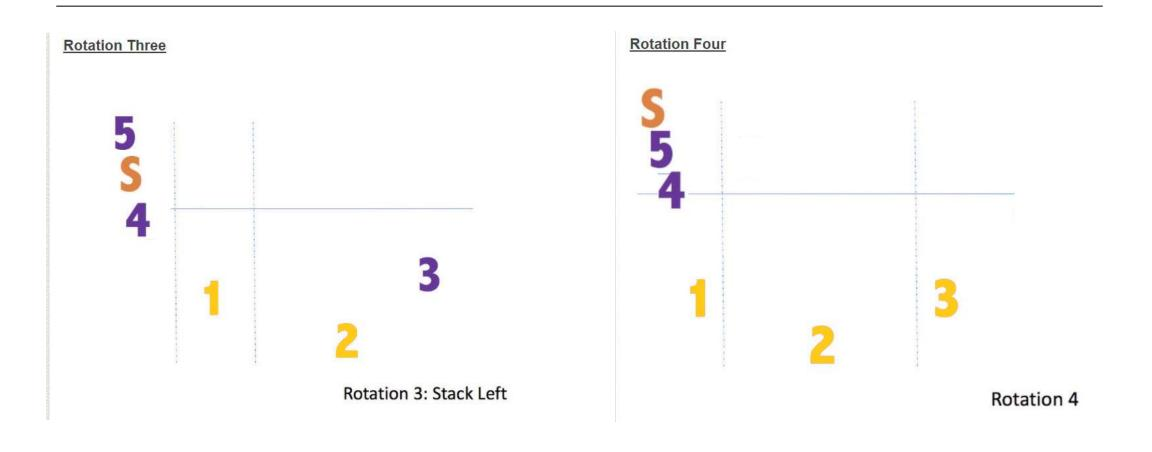
Rotation Three



Rotation Three



Rotation Three vs. Rotation Four



Rotation Four

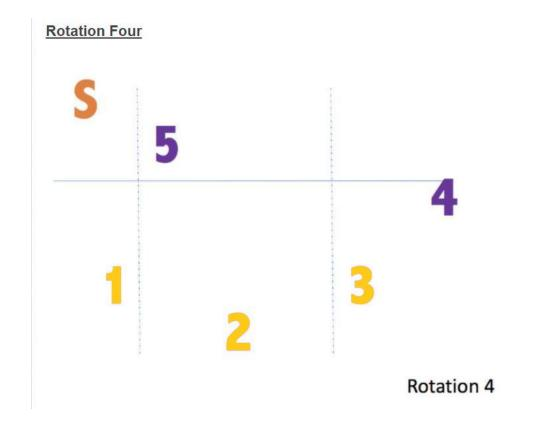
Rotation four introduces the setter to the front row.

This makes life much easier for everyone as overlapping becomes much less concerning.

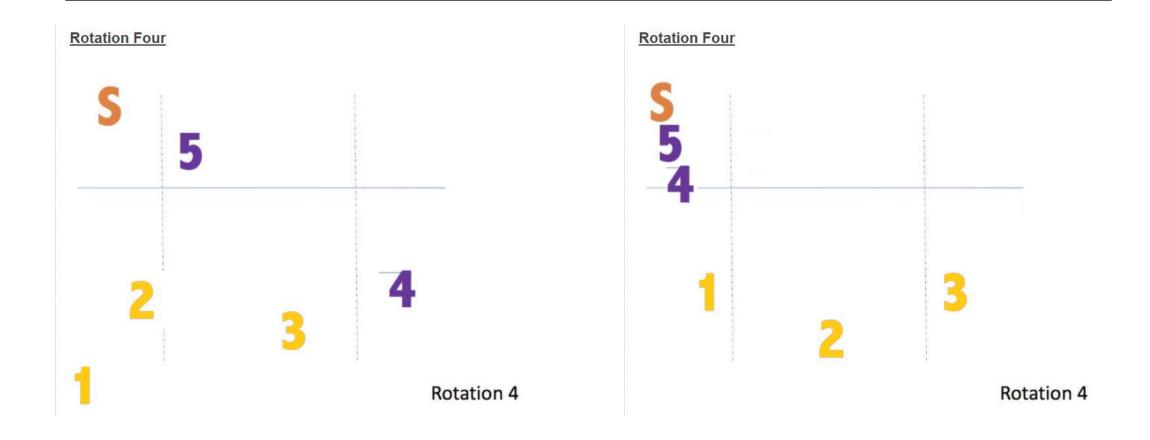
The front row players must remain in appropriate numerical order but can be as close to each other as necessary, to facilitate the setter getting to their spot quickly.

Once the setter enters the front row, there is far more flexibility in player positioning.

This allows hitters to "switch" places with ease prior to running any offensive plays.

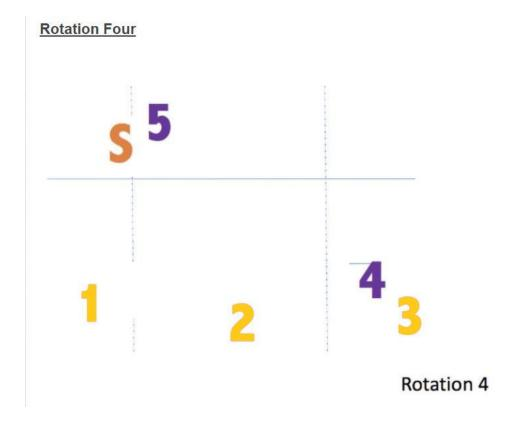


Rotation Four



Rotation Four

Is player 3 a back row setter?
They are hoping you'll forget S is front row and she can dump a close pass.



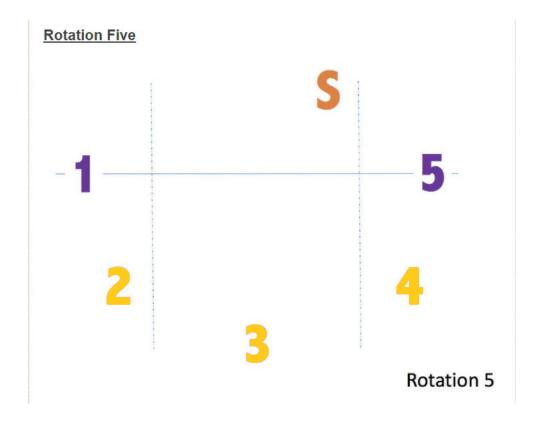
Rotation Five

Rotation five is ideal as the setter is in the front-middle position.

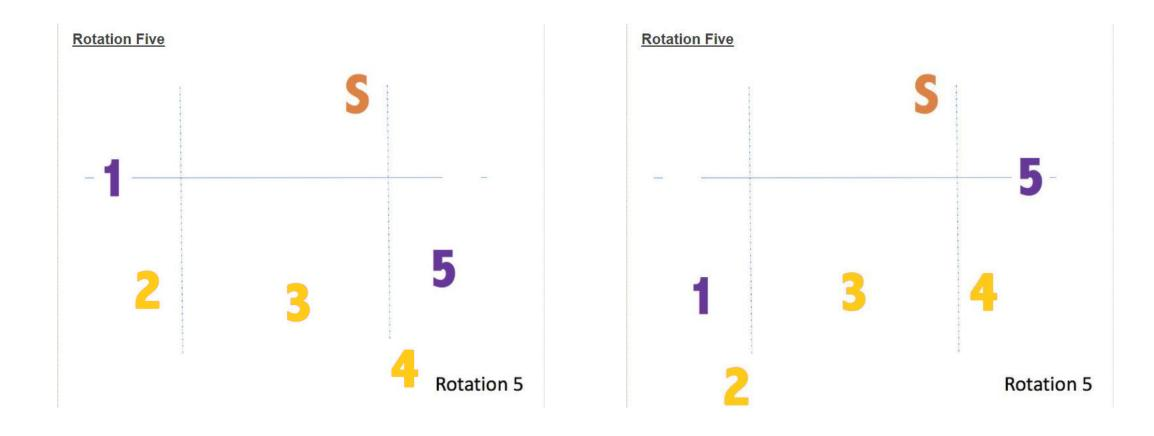
This is also a very flexible set up to run plays from.

Teams will often hide their weakest passer in this rotation.

If done properly, it's hard to overlap.

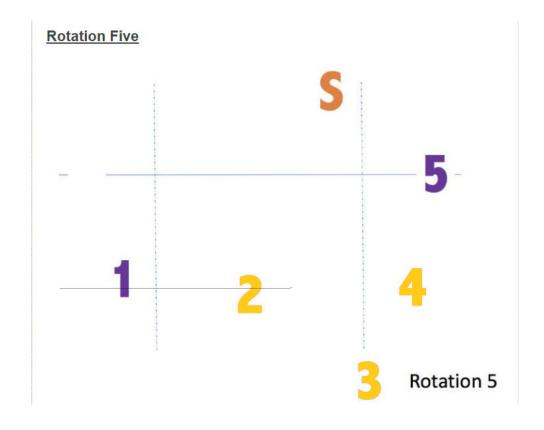


Rotation Five



Rotation Five

But if the team is not careful, they can create an overlap



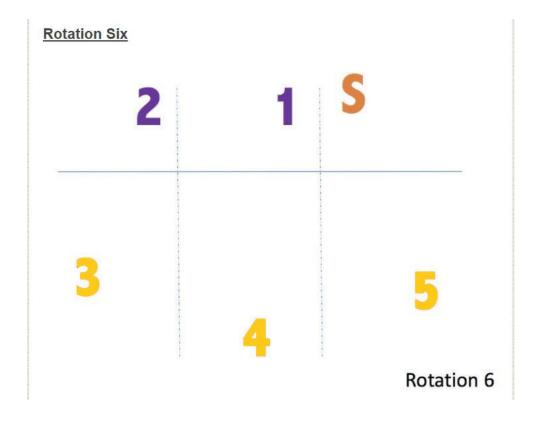
Rotation Six

Rotation six represents the final step in the rotation before starting over.

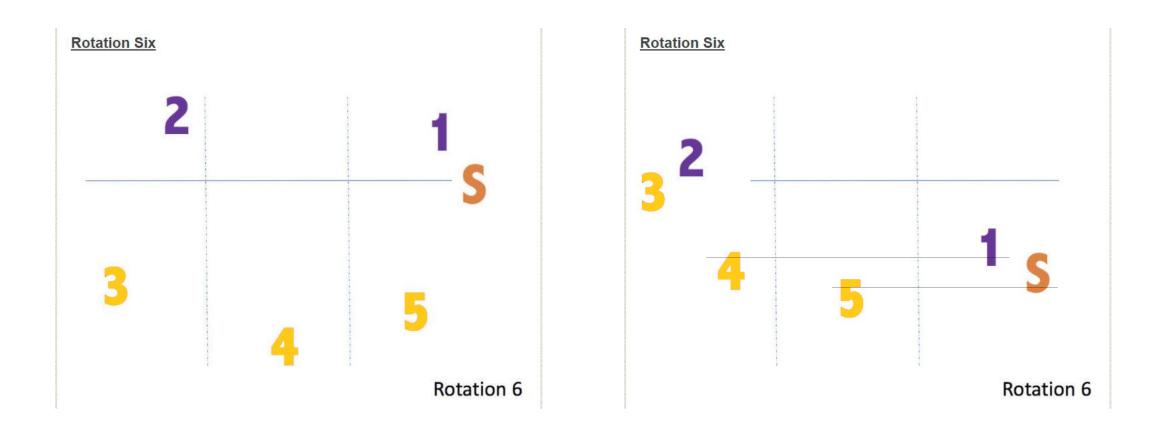
The front row remains very flexible, as the setter is already in a position to easily set from at the front-right spot.

The hitters front-left and front-middle are able to hit from virtually any position they would like, as dictated by the setter's play calling.

Often, a setter will set a back row player behind the ten foot line (3m line). This allows for an off the net attack to a deeper spot on the opponent's court.



Rotation Six





Alignment

Rotational alignment takes time to learn.

Start with the basics.

- Know if your setter is front row or back row.
- Learn who the setter's opposite is. Then in rotation 2 and 5 you know for sure who is front row and back row.

As you gain confidence add another player, until you eventually have all 6 players.

Alignment – Memory aids

Setter is 12 and her opposite is 2. (both 2s)

The team's serving order is almost in numerical order.

7, 8, 10, 22, 16, 18.

6 (short) is always back row and 22 (tall) subs in the front row.



Scorekeeping

PRE-MATCH, END OF SET

Scorekeeping

The score sheets can be partially prepared well before match start time to save time later.

Have the scorekeeper complete the following items before the match:

Teams, Place, Level, Date, Scheduled Start Time, Officials, Scorekeeper, Set number

1	th (ntere	У		VS.	,	Alisal			DATE: August 26, 2021									
(Vo 1	LEYBAL	L	PLACE:		Alisa	al High	n Schoo	ol					SCHEDUL	ED TIME:	4:00) pm		
7	ען 🗀	SCORESHEET		LEVEL:	V	ARSIT	Υ	JUNIO	JNIOR VARSITY		•	FROSH/SOPH)	START:	FINISH		NISH:		
	PLAYERS' TEAM							←FIRS	T SER	VE→		PLAYERS'	TEAM		4) 2H				
Serving Order	NUMBERS	Mont	erev					50	UKE		Order	NUMBERS	į.	۸lic	اد				
	L					_			L										
I								1 2 2 2 3 2	2 2	21 22 23	-								
П								4 24 5 25 6 26 7 2	5 5 6 6	24 25 26 27	Ш								
Ш								8 25 9 25 10 36 11 3	9 9	28 29 30 31	Ш								
IV								12 3: 13 3: 14 3:	2 12 3 13	32 33 34	IV								
V								16 3 17 3 18 3	6 16 7 17 8 18 9 19	36 37 38	٧								
VI								1 700	0 20 ME-OUT		VI								
	TITUTIONS										SUBS	TITUTIONS	*						
1 2	2 3 4 5 6 7	8 9 10 11 12	13 14	4 15 1	6 1	7 18	3				1	2 3 4 5 6 7	8 9	10 11	12 13 1	4 15	16 17 1	18	
COMN	COMMENTS:									rs: rved Po	oint 3	\triangle	Point	No Serve Play	P (Mind Cha		ection	
										RS		S-Substitution Sx - Substitution	n Servi n Recei	ng Team ving Team			t Serving Team Receiving Tea		
Set 1 2 3 4 5									S FI	RST	REFE	REE:							
WINNING TEAM									SE	SECOND REFEREE:									
LOSING TEAM									so	SCOREKEEPER:									

CIF Scoresheet - Rev 01/29/09

1	IN	OFFICIAL		Monterey		VS.	Alisal			DATE: Aug	gust 26, 20	ງ21	
	V O	LLEYBALI	PLACE:	Alisal Hi	gh School	Ú				SCHEDULED 1	ΓΙΜΕ : 4:0	0 pm	
N	Th	SCORESHEET	LEVEL:	VARSITY	JUNIOR	VARSIT	′ (FROSH/SOPH	>	START:	F	INISH:	
Serving Order	PLAYERS' NUMBERS	TEAM Monte	rey			SERVE→ ORE	Serving Order	PLAYERS' NUMBERS	TEAM	Alisal			
ı					1 21 2 22 3 23	1 21 2 22 3 23							
II					4 24 5 25 6 26 7 27	4 24 5 25	П						
III					8 28 9 29 10 30 11 31	8 28 9 29 10 30 11 31	Ш		ļ				
IV					12 32 13 33 14 34 15 35	12 32 13 33 14 34 15 35	IV						
٧					19 39	17 37 18 38 19 39	٧		ļ				
VI						20 40 out	VI		T				
SUBS	TITUTIONS						SUBS	TITUTIONS					
1 :	2 3 4 5 6	7 8 9 10 11 12	13 14 15 16	17 18			1	2 3 4 5 6	7 8 9	10 11 12	13 14 15	i 16 1	7 1
соми	MENTS:	12			SCORIN Served	G KEYS: Served P	oint	Rotate Rall	ly Point	No Serve Playover	Mind Ch	nange	Correc
					Libero Served	Re-Serve	/3	S-Substitution	4 on Servii on Recei	ng Team iving Team	T- Time-Ou Tx- Time-Ou	M F ut Serving	Team ig Tea
·			Set 1	2 3 4 5	POINTS	FIRST	REFE	REE: Land	e Nu	II			
WIN	NNING TEAM					SECO	ND RE	FEREE: Art	Radfo	ord			
LO	SING TEAM				1	SCOR	EKEE		h Kee			\neg	
crea	ted with pdfF	actory trial versi	n www.pdffa	ctory.com		į į					C	IF Scoresi et -	Rev 01/29

Scorekeeping

Once the coin toss is completed, identify the team that will serve first.

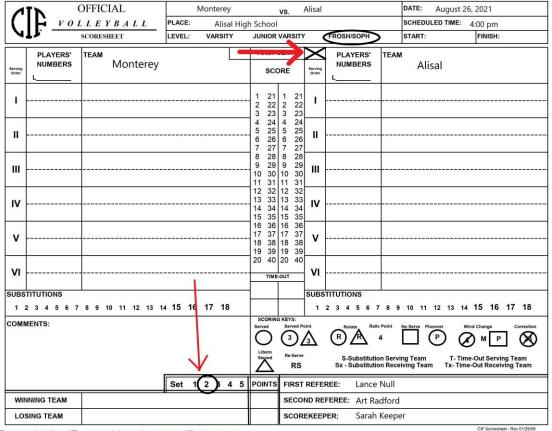
Let's say Monterey will serve first.

1	Th (OFFICIAL	M	onterey		VS.	Alisal				DATE:	August 2	6, 2021	
(VOL	LEYBALL	PLACE:	Alical High	Schoo	VI.					SCHEDUL	ED TIME:	4:00 pm	
V	[]	SCORESHEET	LEVEL:	VARSITY	JUNIOI	R VARSITY	•	FROS	/SOPH		START:		FINISH:	
	PLAYERS'	←FIRS1	SERVE→		PL/	YERS' TEAM		Ĭ		•	一			
Serving	NUMBERS	Monterey			- 60	ORE	Serving	5777	IBERS		Alisal			
Order	L				50	ORE	Order	ւ						
					1 2	1 21								
'					2 22	2 2 22	- 1							
					3 23				.13					
П					5 25 6 26	5 25	Ш							
					7 27	7 7 27			4					
					8 28									
Ш					10 30 11 3	10 30	III							
					12 32	12 32			-					
IV					13 33 14 34		IV							
					15 35	15 35								
v					16 36 17 37		.,							
V					18 38 19 39	18 38	٧							
						20 40			-10					
VI					TIM	IE-OUT	VI							
	TITUTIONS		45 40	17 10				TITUTIO					45 46 47 4	.
	Community of Con-	8 9 10 11 12 13 14	1 15 16	17 18	SCORI	NG KEYS:	1	2 3 4	5 6 7	8 9	10 11	12 13 14	15 16 17 1	10
COMN	MENTS:				Served	Served Po	oint A		tate Rally	Point	No Serve Pla	\frown		ection
					\bigcirc	$(3)_{2}$	3	(R)	<u></u>		\sqcup (P) (X)
			Libero Served	Re-Serve		S-	Substitution	n Servi	ng Team	T- Tim	e-Out Serving Team	,		
		_	\triangle	RS		Sx -	Substitutio	n Recei	ving Team	Tx- Time	e-Out Receiving Tea	ım		
			POINT	S FIRST	REFE	REE:	Lance	e Nu	II					
WIN	INING TEAM		$\overline{}$			SECO	ND RE	FEREE:	Art F	Radfo	ord			
LOS	SING TEAM			SCOR	scorekeeper: Sarah Keeper									
		5			CIF Scoresheet - Rev 01/29/09									

Scorekeeping

Since we are not switching sides this season, the second (and third) set sheets are almost identical to set 1.

The only changes are the set number and the serving team.



PDF created with pdfFactory trial version www.pdffactory.com

CIF Scoresheet - Rev 01/29/09

Lineups

M	Oľ	nt	er	e)	/

. .

L: 10

II 2c

III 6

IV 16

V 5

VI 86

Alisal

L: 25

1 2

II 4

III 6

IV 7c

V 3

VI 1

1	th (OFFICIAL	M	lonterey		VS.	Alisal			DATE : August 26, 2021				
(₩ VOL	L E Y B A L L	PLACE:	Alisal High	Schoo	I				SCHEDULED TIM	ME : 4:00 pm			
V	[j. —	SCORESHEET	LEVEL:	VARSITY	JUNIOR	VARSITY	′ (FROSH/SOPH)	START:	FINISH:			
	PLAYERS'	TEAM	•	$\overline{\mathbf{x}}$	←FIRST	SERVE→		PLAYERS'	TEAM	<u> </u>	•	一		
Serving Order	NUMBERS L10	Monterey			sc	ORE	Serving Order	NUMBERS L25		Alisal				
I	1				1 21 2 22 3 23	2 22	1	2						
II	2 C				4 24 5 25 6 26 7 27	5 25 6 26 7 27		4						
Ш	6						Ш	6						
IV	16				12 32 13 33 14 34	12 32 13 33	IV	7C						
V	5				16 36 17 37 18 38	16 36 17 37 18 38 19 39	٧	3						
VI	86				20 40	20 40 E-OUT		1						
วบหว	птопомь						SUBS	TITUTIONS						
1 2	2 3 4 5 6 7	8 9 10 11 12 13 14	15 16	17 18			1	2 3 4 5 6 7	8 9	10 11 12 13	3 14 15 16 17 1	8		
COMN	MENTS:				SCORIN Served Libero	Served P	oint 3	\triangle	Point 4	No Serve Playover	\sim \Box	ection		
		r			Served	Re-Serve RS		S-Substitutio Sx - Substitutio	n Recei	iving Team Tx	Г- Time-Out Serving Team - Time-Out Receiving Tea	im		
			Set 1	2 3 4 5	POINTS	FIRST	REFE	REE: Lanc	e Nu	II				
WIN	INING TEAM			SECO	second referee: Art Radford									
LOS	SING TEAM					SCOR	scoreкеерея: Sarah Keeper							


First Serve

Record the starting time of the set.

1	TN	(OFFICIAL		ı		18	vs.	/	Alisal			DATE : August 26, 2021						
(I F⊢∵	V O L	LEYBAL	\boldsymbol{L}	PLACE:	Д	lisal High	Sch	ool					_	SCHEDUL	ED TIME:	4.00	pm	
7	[h _		SCORESHEET		LEVEL:	VAR	SITY	JUNI	OR '	VARS	SITY	(FROSH/SOPH		START:	4:00	F	NISH:	
Serving Order	PLAYE NUMBI		TEAM Mont	erey			\times		ST S	BERV DRE	/E→	Serving Order	PLAYERS' NUMBERS L_ 25	TEAN	n Alis	al			
ı	1							2	21 22 23	2	21 22 23	1	2						
II	2 C							4 5 6	24 25 26 27	4 5 6	24 25 26 27	Ш	4						
III	6							9 10	28 29 30 31	9 10	28 29 30 31	Ш	6						
IV	16							13 14	33 34	14	33 34	IV	7C						
v	5							17 18	37 38	18	37	V	3						
VI	86								40 TIME-	20 оит	40	VI	1						
UBS	TITUTIONS	3	•						_	SUBSTITUTIONS									
1 2	2 3 4 5	6 7	8 9 10 11 12	2 13 14	15 16	17	18					1	2 3 4 5 6 7	8 9	10 11	12 13 14	15	16 17 1	8
OMN	OMMENTS:									(3) L	3	Rotate Rally	Point 	No Serve Play	P (lind Cha		ection
											serve RS		S-Substitutio Sx - Substitutio	n Serv n Rece	ing Team eiving Team	T- Tim Tx- Tim	ne-Out e-Out	Serving Team Receiving Tea	ım
		POIN	ITS	FIR	RST	REFE	REE: Lance	e Nu	الد										
WINNING TEAM										second referee: Art Radford									
LOSING TEAM										scoreкеерея: Sarah Keeper									

After the Set

Make sure the scorekeeper completes the scoresheet.





Case Plays

SITUATIONS YOU MIGHT FACE

Case 4.1

At the beginning of a team warm-up, the referees observe:

- A) A player on the court with illegal jewelry
- B) A team manager assisting with drills while wearing wireless headphones.
- C) A JV player shagging balls in flip flops
- D) A player on her cell phone during warm-ups
- E) A coach in high heels assisting with warm-ups

Ruling?

Case 4.1

At the beginning of a team warm-up, the referees observe:

- A) A player on the court with illegal jewelry NO
- B) A team manager assisting with drills while wearing wireless headphones. NO
- C) A JV player shagging balls in flip flops NO
- D) A player on her cell phone during warm-ups NO
- E) A coach in high heels assisting with warm-ups OK

Must correct attire in A) B) C) and D) before continuing warm-ups. Officials will inform the head coach, who will have it corrected.

Case 4.2.1 E

Players on Team A are wearing sports bras, which are visible outside their sleeveless uniform tops.

The sports bras are:

- A) Striped
- B) Three players have a different color than the uniform top

Ruling?

Case 4.2.1 E

Players on Team A are wearing sports bras, which are visible outside their sleeveless uniform tops.

The sports bras are:

- A) Striped Legal
- B) Three players have a different color than the uniform top Legal

Foundation garments are not subject to NFHS rules on visible undergarments

Case 5.4.3 F

During a time-out, the second referee is still checking a discrepancy on the scoresheet when 45 seconds have elapsed,

The first referee sounds the warning whistle.

Correct or Incorrect?

Case 5.4.3 F

During a time-out, the second referee is still checking a discrepancy on the scoresheet when 45 seconds have elapsed,

The first referee sounds the warning whistle.

Correct.

- I've got your back!

Case 7.1.1.B

Team A has 6 players to start the match. Later during the set, player No. 25 arrives. Player 25 is a) not listed on the roster b) is listed on the roster.

Can No. 25 substitute into the set?

Ruling?

Case 7.1.1.B

Team A has 6 players to start the match. Later during the set, player No. 25 arrives. Player 25 is a) not listed on the roster b) is listed on the roster.

Can No. 25 substitute into the set?

- A) Yes, but must be added to the roster at the cost of an administrative red card
- B)Yes. May enter without penalty.

Moral of the Story

If the coach has more players listed on the roster than present at the start of the match – that's OK.

The players do not have to be there at the start of the match to appear on the roster.

DO NOT have them cross out names of players who are not there. (Coach may if they want, but it is not required.)

Case 7.1.1 C

The prematch conference begins. The coach for Team A does not present the roster to the R2. After the referees remind the coaches that the roster is due at the prematch conference, the coach for Team A immediately retrieves the roster from the team bench and submits it to the R2.

Ruling?

Case 7.1.1 C

Use preventative officiating and allow the coach to retrieve the roster.

If the roster is not ready, an unnecessary delay (yellow card) is assessed prior to the first set.

Case 8.2.6

At the moment of serve, CB and RB on team R are overlapping.

However,

- A) the server commits a foot fault.
- B) the serve lands out of bounds.

Ruling?

Case 8.2.6

At the moment of serve, CB and RB on team R are overlapping. However,

- A) the server commits a foot fault. Illegal Serve, Point R
- B) the serve lands out of bounds. Illegal Alignment, Point S

Ruling:

Case 9.4.5

During the second hit the CB on Team S contacts the ball with:

- A) A foot
- B) The leg below the knee
- C) The leg at or above the knee
- D) The kneepad where there is prolonged contact.

The ball remains in play. Ruling?

Case 9.4.5

During the second hit the CB on Team S contacts the ball with:

- A) A foot Legal
- B) The leg below the knee Legal
- C) The leg at or above the knee Legal
- D) The kneepad where there is prolonged contact. Illegal. Pt R.

The ball remains in play. Ruling

Case 9.4.8 D

Team A returns the ball in a slow, high and looping manner. The Team B player makes first contact with her fingertips and then her head. There is no prolonged contact. The first referee whistles and signals a double contact because the return was not hard driven. Correct or Incorrect?

Case 9.4.8 D

Team A returns the ball in a slow, high and looping manner. The Team B player makes first contact with her fingertips and then her head. There is no prolonged contact. The first referee whistles and signals a double contact because the return was not hard driven.

Incorrect

The rule does not differentiate among the types of first contacts or ball over. If they are not prolonged, they are legal.

Case 9.5.2

RF on Team S attacks the ball to the floor for a point after which the RF

- A) steps completely over the center line
- B) touches the net

Ruling?

Case 9.5.2

RF on Team S attacks the ball to the floor for a point after which the RF

- A) steps completely over the center line Legal. Point S.
- B) touches the net Legal. Point S.

Ruling: The ball is dead when it strikes the floor. The ball must be in play for a center line or net violation.

Case 9.8.1

The second hit by Team S goes up into the rafters over its playing area where it:

- A) bounces off of a beam
- B) rolls along a beam
- C) sticks momentarily on a beam

Then falls on Team S's side of the court. Ruling?

Case 9.8.1

The second hit by Team S goes up into the rafters over its playing area where it:

- A) bounces off of a beam Legal
- B) rolls along a beam Legal
- C) sticks momentarily on a beam Legal

Then falls on Team S's side of the court. Ruling – Play Continues

Case 10.1.3

During a set, Team A's coach calls for a substitution, which is made. The coach then calls for a time out. At the end of the time out, after all players have returned to the court and before the signal for serve, Team A requests another substitution.

Ruling?

Case 10.1.3

During a set, Team A's coach calls for a substitution, which is made. The coach then calls for a time out. At the end of the time out, after all players have returned to the court and before the signal for serve, Team A requests another substitution.

Ruling – Request Denied. (Don't whistle for it!!)

A team is allowed only one substitution request per dead ball.

Not an unnecessary delay, unless whistled by R2, or repeatedly done.

Case 12.2.1

A coach repeatedly verbally abuses his/her own players. The R1 administers a yellow card to the coach.

Correct or Incorrect?

Case 12.2.1

A coach repeatedly verbally abuses his/her own players. The R1 administers a yellow card to the coach.

Correct. The coach's conduct is unsporting and disrespectful.

Case 12.2.9.C

After play has been whistled dead, a player on Team A intentionally

- A) hits the ball 20 feet in the air.
- B) kicks the ball under the net and strikes a Team B player in the leg.
- C) attacks the ball sending it over the net hitting a Team B player in the head.

Case 12.2.9.C

After play has been whistled dead, a player on Team A intentionally

- A) hits the ball 20 feet in the air. Yellow Card
- B) kicks the ball under the net and strikes a Team B player in the leg. Yellow or red card depending on severity
- C) attacks the ball sending it over the net hitting a Team B player in the head. Red card or DQ depending on severity





Signal 20

Raise the hand on the side of the offending team beside head, palm facing in, hold the appropriate card on the wrist of the raised hand.

	UNNECESSARY DELAYS (An unnecessary delay includes, but is not limited to:)						
	Delay Examples	First Occurrence (in set)	Penalty	Subsequent Occurrence (in set)	Penalty		
1.	Failure to submit a roster to the second referee at the pre-match conference.	Yellow	Warning	N/A	N/A		
2.	Team not ready to start play when di- rected by first referee.	Yellow	Warning	Red	Loss of Rally/Point		
3.	A substitute attempting to enter or when a player is in the set wearing illegal equipment/uniform.	Yellow	Warning/ Must be made legal	Red	Loss of Rally/Point		
4.	Coach or Captain making excessive requests for serving order.	Yellow	Warning	Red	Loss of Rally/Point		
5.	Delay in properly completing a substitu- tion(s) or a substitute(s) entering court before authorization by the referee.	Yellow	Warning/ Sub. Denied	Red	Loss of Rally/Point		
	Bololo additolization by the terminal						

	UNNECESSARY DELAYS (An unnecessary delay includes, but is not limited to:)					
	Delay Examples	First Occurrence (in set)	Penalty	Subsequent Occurrence (in set)	Penalty	
6.	An illegal substitute attempting to enter set.	Yellow	Warning/ Sub. Denied	Red	Loss of Rally/Point	
7.	An illegal replacement attempting to enter the set. (illegal alignment once signal for serve initiated)	Yellow	Warning/ Replacement or Libero Denied	Red	Loss of Rally/Point	
8.	A team repeatedly using an improper substitution procedure.	Yellow	Warning/ Sub. Denied	Red	Loss of Rally/Point	
9.	A coach fails to make decision about an injured player within 30 seconds.	Yellow	Warning	Red	Loss of Rally/Point	
10.	Delay returning to court after time-out, or delay caused by spillages (liquids/ substances) during time-out.	Yellow	Warning	Red	Loss of Rally/Point	

UNNECESSARY DELAYS

(An unnecessary delay includes, but is not limited to:)

	Delay Examples	First Occurrence (in set)	Penalty	Subsequent Occurrence (in set)	Penalty
11.	A team conferring during a time-out at a location other than the team bench/court area.	Yellow	Warning	Red	Loss of Rally/Point
12.	A team requests a time-out after taking allotted time-outs.	Yellow	Warning	Red	Loss of Rally/Point
13.	A libero or replacement enters/exits court outside the libero replacement zone.	Yellow	Warning	Red	Loss of Rally/Point
14.	A substitution is denied by second ref- eree after the request has been recog- nized (whistled) due to being illegal.	Yellow	Warning/ Sub. Denied	Red	Loss of Rally/Point
15.	Improper request for substitution, time- out or lineup check that is acknowl- edged (whistled) by referee.	Yellow	Warning/ Request Denied	Red	Loss of Rally/Point

NOTE: For repeated unnecessary delay violations in multiple sets, unsporting conduct may be issued by the first referee.

Yellow Delay vs. Yellow UC

Unnecessary delays are per set.

You can get a yellow unnecessary delay (YUD) each set without getting a red unnecessary delay (RUD).

Conduct penalties carry over through the entire match and are cumulative for the individual receiving the sanction. It is possible to get two yellow cards by different players for the same offense. However if a player commits a second minor offense, the resulting penalty is a red card.

Unnecessary Delay vs. Unsporting Conduct

UNNECESSARY DELAY

Does NOT carry over from set to set

Yellow – 1st delay

Red – 2nd and following delays <u>in the same</u> set

UNSPORTING CONDUCT

Carries over from set to set for the match

Yellow - 1st minor offense

Red – 2nd minor or 1st serious offense

DQ – 1st flagrant, second serious, or 3rd minor offense



Have a Great Season!